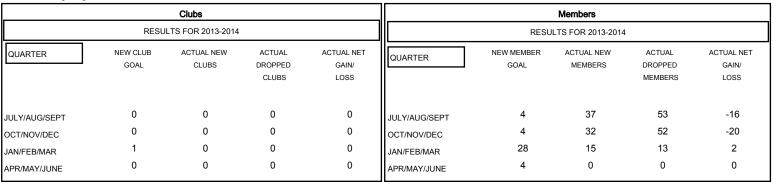


MONTHLY MEMBERSHIP PROGRESS REPORT

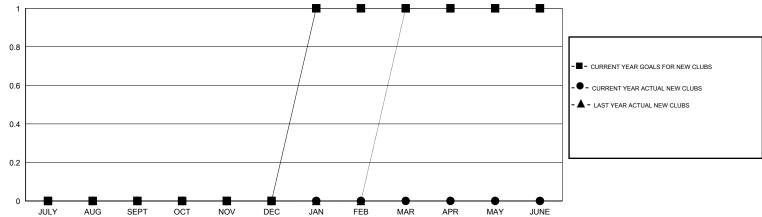
District 27 A1

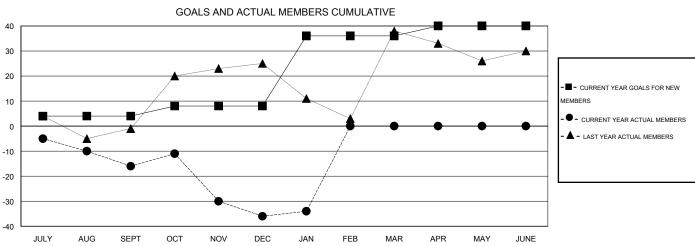
Results as of: 2/17/2014 11:17:44AM

GMT: Gary Fry LOCATION WISCONSIN GMT CA 1









| | | 1 | <u> </u> | | |
|------------------|-----|---|-----------------------|----------------|-----|
| DROPPED CLUBS: 0 | | 29 CLUBS OF 52 ADDED 1 OR MORE NEW MEMBERS | GENDER DISTRIBUTION | | |
| | | | MALE | 1,526 (83.52%) | |
| | | | FEMALE | 301 (16.48%) | |
| DROPPED MEMBERS | | | | | |
| DECEASED | 15 | CLICK HERE FOR HEALTH ASSESSMENT DATA | | | |
| CLUB CANCELLED | 0 | | FAMILY UNIT MEMBERS | | 232 |
| OTHER | 103 | | HEAD OF HOUSEHOLD | | 110 |
| TOTAL | 118 | | NON-HEAD OF HOUSEHOLD | | 122 |